

GOVERNMENT OF KARNATAKA

DEPARTMENT OF HEALTH & FAMILY WELFARE

COVID-19

MEDIA BULLETIN

DATE: 16-05-2023

The first case of Corona Virus infection, which has caused a pandemic resulting in catastrophic health implications and human miseries throughout the globe, was detected in state on 08.03.2020. It was a case of international traveler returning to Bengaluru Urban.

A robust surveillance system with elaborate contingency plan is in place for limiting the spread of the disease.

In the fight against COVID-19 pandemic an effective intervention in the form of COVID vaccination has been implemented in Karnataka since January 16th 2021 as per Government of India operational guidelines.

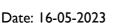
The state is addressing the ongoing challenge of COVID 19 through the 5 pillars of Management i.e., "Test- Track- Treat- Vaccinate and Adherence to COVID Appropriate Behaviour".

1	Today's Discharges	93
2	Total Discharges	4047253
3	Today's Tests Conducted	7742
4	Total Tests Conducted	70786717
5	Today's Positives	56
6	Total Active Cases	284
7	Deaths Reported Today	0
8	Total Covid Deaths	40311
9	Total Positive Cases	4087890
10	Positivity Rate for the day	0.72%
11	Weekly Total Positivity Rate#	1.42%
12	Case Fatality Rate (CFR) for the day	0.00
13	Weekly Case Fatality Rate [#]	0.00

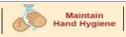
From 10-05-2023 to 16-05-2023

		CUMULATIVE						
SI.	Intl Airport	No of Intl No of		Passenger Result		Positive	Positive	Positive
No	iliti Ali port	flights	passengers	tested	Recived	Reports	(May -2023)	since 2020
1	Bengaluru	28	6226	134	157	0	9	3668
2	Managaluru	6	768	20	0	0	0	678

	Particulars	Cumulative
Α	Total Passengers screened at Air ports	2928910
В	Total Passengers tested at Airports	85242









COVID-19 Vaccination cove	erage report as on 16	i.05.2023 (3:30 PM)						
Source: CoWIN Portal district wise report								
	Day 850 (till 3:30 PM)	Cumulative (16.01.2021 to 16.05.2023)						
Achievement of HCW 1st dose	0	766654						
Achievement of HCW 2nd dose	0	767122						
Achievement of HCW Precaution Dose	0	545259						
Achievement of FLW 1st dose	0	946409						
Achievement of FLW 2nd dose	0	949625						
Achievement of FLW Precaution Dose	0	610748						
Achievement of 12-14 years 1st dose	2	2325335						
Achievement of 12-14 years 2nd dose	1	2150875						
Achievement of 15-17 years 1st dose	0	2816436						
Achievement of 15-17 years 2nd dose	0	2719848						
Achievement of 18-44 years 1st dose	0	29396801						
Achievement of 18-44 years 2nd dose	1	29576411						
Achievement of 44-59yrs 1st dose	0	11601260						
Achievement of 44-59yrs 2nd dose	0	11776644						
Achievement of above 60 years 1st dose	0	7321569						
Achievement of above 60 years 2nd dose	0	7450863						
Achievement of 18+ years Precaution Dose	0	6716683						
Achievement of 60+ years Precaution Dose	0	3711336						
Achievement of > 45 years 1st dose	0	18922829						
Achievement of > 45 years 2nd dose	0	19227507						
Total 1st dose administered	2	55174464						
Total 2nd dose administered	2	55391388						
Total Precaution Doses administered	0	11584026						
Total Achievement	4	122149878						
Severe AEFIs	0	2						
Serious AEFIs	0	23						

LABORATORY DATA

Test done details -15-05-2023							
Date	RT PCR & Other methods	Total Test					
Today	5066	2676	7742				
Cumulative Total (For 2023 till today)	436651	619518	1056169				
Cumulative Total (For 2022)	3165442	9977684	13143126				
Cumulative Total (For year 2021)	6954678	35436679	42391357				
Cumulative Total (for year 2020)	3726803	10469262	14196065				
Cumulative Total (Tilldate)	14283574	56503143	70786717				

	Genome Sequencing COVID -19 Variants identified till date.										
SI.	. VoC/Vol	March 2021- Dec- 2021		Jan-2022- Dec-2022		Jan-Mar-2023		Apr-23		Grand Total	
No.		VOC reported	% contribution	VOC reported	% contribution	VOC reported	% contribution	VOC reported	% contribution	VOC reported	% contribution
1	Alpha	156	3.50%	-	-	-		-		156	0.78%
2	Beta	8	0.20%		-	-				8	0.03%
3	Delta & its Sublineages	4027	90.70%	599	4.02%					4626	23.09%
4	Others (ETA/kappa/ pango)	184	4.10%	961	6.45%	115	26.86%	32	11.30%	1292	6.45%
5	Omicron of Which	66	1.50%	13319	89.50%	313	73.13%	251	88.69%	13949	69.63%
5a	BA 1.1.529	62	93.90.%	1809	13.58%	2	0.63%			1873	13.42%
5b	BA1	4	6.10%	132	0.99%					136	0.97%
5c	BA2	-		9904	74.53%	16	5.11%			9920	71.11%
5d	BA3	-	-	19	0.14%		0.00%	2	0.79%	21	0.15%
5e	BA4	-	-	102	0.76%	0	0.00%			102	0.73%
5F	BA5	•	-	1132	8.49%		0.00%			1132	8.11%
	(i) XBB			221	1.65%	295	94.24%	158	99.20%	765	5.48%
	Total	4441		14879		428		283		20031	

^{*}Data received from SSU.









Programmatic Updates

Mental Health Counselling Data (held on 15.05.2023)

No of patients counselled	Cumulative No of patients counselled
0	2808459

1	Karnataka has operationalised State Control Room & District Control Room for real time monitoring, address COWIN portal issues, AEFI queries and media scanning.
02	"Corona Watch" Mobile AP-P- can be downloaded from https://covid19.karnataka.gov. in In this app you can see
	the spots visited by Positive Patients up to 14 days Prior to testing Positive. Also, it shows the nearest First
	Respondent Hospitals and Helpline numbers.
03	During the COVID-19 lockdown period, for assisting public on fever, cold, cough & respiratory Problems
	a unique helpline Number 14410 called "Apthamitra" has been started by Government of Karnataka. 210 lines
	have been reserved for receiving calls of COVID-19.
04	To know the Result of the Covid test using SRF ID, please followthe link-
	https://www.covidwar.karnataka.gov.in/service1

Appeal to Public: Any individual who has been in personal contact with COVID-19 infected person must remain in Home Isolation irrespective of having any symptoms or not. Also, should self-notify if symptomatic to nearest Government Hospital or free call "Aptamitra" Helpline 14410. Follow COVID appropriate behavior such as maintain personal hygiene, wear mask covering both nose and mouth, use tissue paper/handkerchief while coughing or sneezing, frequently wash hands with soap and water or use hand sanitizer, maintain social distance and avoid attending mass social gatherings etc.,

Help us to Help you←------->Stay Home, Be Safe
Let us fight COVID-19 together

All the Guidelines and Advisories are available at State Health and Family Welfare Department Website:

https://karunadu.karnataka.gov.in/hfw/kannada/Pages/covid-19.aspx

Govt. of Karnataka Official COVID-19 Information Website:

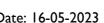
http://covid19.karnataka.gov.in

Date: 16-05-2023

COVID-19 Vaccination Program Information:


Cumulative till 16.05.2023, 3:30 PM (Source: District wise coverage in CoWIN Portal) Achievement of 12-14 Achievement of 15-17 Achievement of 18-44 Achievement of 45+ years ent Health Care Worker **Total Achievement** District Total Doses 1st Dose 2nd Dose 1st Dose 2nd Dose 1st Dose 2nd Dose 1st Dose 2nd Dose 1st Dose 1st Dose 2nd Dose 1st Dose 2nd Dose 2nd Dose BBMP 382052 373683 Belagavi Mysore Bellary Tumkur Kalaburgi Viiavapura Dakshina Kannada Dharwad Hassan Bagalkot Mandya Raichur Bangalore Urban Chitradurga Shimoga Bidar Davanagere Kolar Haveri Koppa Uttar Kannada Udupi Chikkaballapur Yadgir Bangalore Rura Ramanagara Chikamagalur Gadao Chamarajanaga Kodagu Total

District wise COVID-19 vaccination coverage







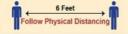





	Districtwise Abstract of COVID-19								
SI. No	District Name	Today's Positives	Total Positives	Today's Discharges	Total Discharges	Total Active Cases	Today's Reported Covid Deaths	Total Covid Deaths	Death due to Non-Covid reasons
1	Bagalakote	1	41319	0	40946	4	0	369	0
2	Ballari	0	117797	2	115997	5	0	1793	2
3	Belagavi	0	101943	3	100935	0	0	1006	2
4	Bengaluru Rural	1	80801	4	79880	7	0	914	0
5	Bengaluru urban	34	1886510	57	1869340	170	0	16999	1
6	Bidar	0	30117	0	29693	0	0	420	4
7	Chamarajanagara	0	44473	0	43934	0	0	528	11
8	Chikkaballapura	0	56261	0	55797	1	0	462	1
9	Chikkamagaluru	1	58292	0	57884	1	0	407	0
10	Chitradurga	0	46716	1	46474	0	0	242	0
11	Dakshina Kannada	1	137319	2	135447	7	0	1855	10
12	Davanagere	0	58507	7	57878	0	0	629	0
13	Dharwada	0	86533	0	85112	1	0	1413	7
14	Gadag	1	30726	0	30385	2	0	339	0
15	Hassana	1	146017	0	144702	4	0	1309	2
16	Haveri	0	27304	0	26628	0	0	676	0
17	Kalaburagi	0	78015	2	77114	6	0	895	0
18	Kodagu	0	50929	0	50574	0	0	354	1
19	Kolara	0	64387	0	63720	0	0	667	0
20	Koppala	0	41621	0	41076	0	0	545	0
21	Mandya	0	102527	0	101815	0	0	712	0
22	Mysuru	3	234497	7	231911	10	0	2576	0
23	Raichuru	0	46484	0	46112	2	0	370	0
24	Ramanagara	0	31352	0	31003	0	0	349	0
25	Shivamogga	9	86148	0	84947	50	0	1150	1
26	Tumakuru	0	160983	4	159757	1	0	1225	0
27	Udupi	0	96507	1	95953	4	0	550	0
28	Uttara Kannada	4	72310	2	71482	8	0	820	0
26	Vijayanagar	0	148	1	147	1	0	0	0
30	Vijayapura	0	41283	0	40760	0	0	523	0
31	Yadagiri	0	30028	0	29817	0	0	211	0
32	Others*	0	36	0	33	0	0	3	0
	Total	56	4087890	93	4047253	284	0	40311	42











Annexure - I

	Today's Discharges						
Sl.No	District Name	Total	Patient Number*				
1	Bagalakote	0	0				
2	Ballari	2	4144264 4144274				
3	Belagavi	3	4144229 4144262 4144271				
4	Bengaluru Rural	4	4144289 4144296 4144301 4144302				
5	Bengaluru Urban	57	4138536 4139905 4143880 4144148 4144161 4144239 4144258 4144266 4144270 4144293 4144303 4144310 4144314 4144315 4144222 4144223 4144224 4144225 4144226 4144234 4144235 4144238 4144244 4144253 4144259 4144273 4144275 4144276 4144277 4144280 4144282 4144283 4144286 4144287 4144288 4144294 4144307 4144313 4144316 4144317 4144319 4144320 4144321 4144327 4144342 4144347 4144355 4144360 4144361 4144230 4144236 4144318 4144151 4144169 4144572 4144216 4144231				
6	Bidar	0	0				
7	Chamarajanagara	0	0				
8	Chikkaballapura	0	0				
9	Chikkamagaluru	0	0				
10	Chitradurga	1	4144337				
11	DakshinaKannada	2	4142711 4144233				
12	Davanagere	7	4144257 4144245 4144248 4144249 4144252 4144254 4144255				
13	Dharwada	0	0				
14	Gadag	0	0				
15	Hassana	0	0				
16	Haveri	0	0				
17	Kalaburagi	2	4144263 4144272				
18	Kodagu	0	0				
19	Kolara	0	0				
20	Koppala	0	0				
21	Mandya	0	0				
22	Mysuru	7	4144261 4144299 4144305 4144308 4144309 4144311 4144312				
23	Raichuru	0	0				
24	Ramanagara	0	0				
25	Shivamogga	0	0				
26	Tumakuru	4	4144509 4144511 4144498 4144501				
27	Udupi	1	4144284				
28	Uttara Kannada	2	4144531 4144536				
29	Vijayanagar	1	4144228				
30	Vijayapura	0	0				
31	Yadagiri	0	0				
	Total	93					

^{*} Patient numbers are State P Code

Annexure – 2

No COVID-19 Death reported today.





